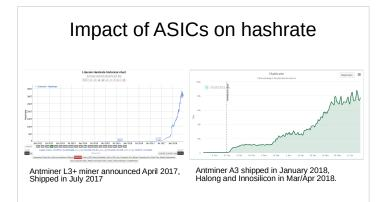
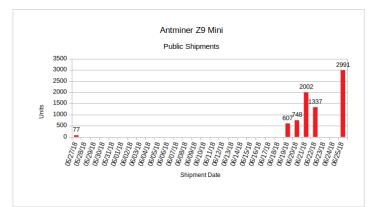


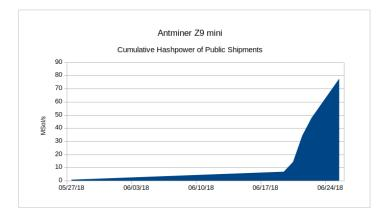


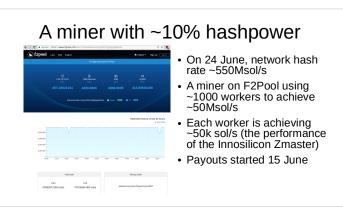
Model	Hashrate (Sol/s)	Power (Watts)	Efficiency (Sol/watt)	ASIC advantage	Price (USD)	Cost \$/sol/s				
Nvidia GTX 1080 ti	720	200	3.6000	1.0000	699	0.9708				
Antminer Z9 mini	10000	300	33.3333	9.2593	850	0.0850				
Innosilicon Zmaster	50000	620	80.6452	22.4014	9,999	0.2000				
ASICMiner 40K	40000	1140	35.0877	9.7466	15,550	0.3888				
Antminer Z9	40000 (TBC)	TBC	TBC	TBC	TBC	TBC				
Prices as of 26 June 2018										

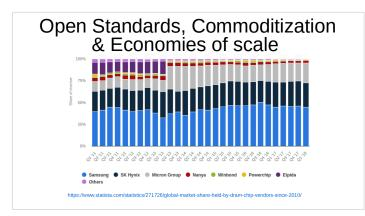
Equihash (200,9) mining hardware











Value of daily distribution										
#÷	Watch $\Diamond$	¢	Name 👳	Price USD <sup>‡</sup>	24hr Change ≑ vs USD	Y2050 Marketcap ⇔ (implied)	Current Marketcap	24hr Vol 🔅	Supply % Issued	New Issuance (24hr, USD)
1		0	Bitcoin (BTC)	\$6,222	+1.08%	\$130,560,830,428	\$106,496,445,984	\$5,517,970,000	81.57%	\$13,299,680
2		÷	Ethereum (ETH)	\$457.23	+1.20%	\$67,201,501,338	\$45,863,669,682	\$4,208,350,000	68.25%	\$7,900,560
3		[0]	Bitcoin Cash (BCH)	\$747.80	+0.51%	\$15,691,315,473	\$12,865,034,544	\$430,437,000	81.99%	\$1,448,85
4		2	ZCash (ZEC)	\$175.22	+6.10%	\$3,645,615,650	\$739,354,861	\$49,616,700	20.28%	\$1,259,423
5		0	Litecoin (LTC)	\$81.56	+0.90%	\$6,841,526,770	\$4,660,386,511	\$428,377,000	68.12%	\$1,174,463
6		Ð	Dash (DASH)	\$240.60	+0.61%	\$4,547,298,004	\$1,961,874,221	\$128,546,000	43.14%	\$441,914
7		۵	Monero (XMR)	\$126.02	-0.05%	\$2,833,291,744	\$2,037,407,130	\$36,032,300	71.91%	\$405,310
8		22	Decred (DCR)	\$73.84	+3.85%	\$1,550,731,748	\$527,672,883	\$8,008,740	34.03%	\$395,784
9		٥	Ethereum Classic (ETC)	\$15.62	+5.58%	\$3,592,823,028	\$1,602,253,561	\$229,351,000	44.60%	\$382,763
10		Ø	Digibyte (DGB)	\$0.021	+2.17%	\$444,734,785	\$221,126,733	\$2.077.930	49.72%	\$94,702

