

# Speed Sensor Hall-Effect HA-Di



► Max. frequency: ≤ 10 kHz

► Air gap: 0.4 to 1.0 mm

▶ Bore diameter: 12 mm

► Max. vibration: 1,200 m/s² at 10 Hz to 2 kHz

► Weight w/o wire: 12 g

This sensor is designed for incremental measurement of rotational speed (e.g. crankshaft or wheel speed).

Due to the rotation of a ferromagnetic target wheel in front of the HA-Di, the magnetic field of the builtin magnet is modulated at the place of the sensors diff

The main feature and benefit of this sensor is the detection of the rotational direction.

Λ		а.	н	ca	e:	_	100
<b>-</b>	101	91	46	0.6	ш	(0)	

Application	Speed
Max. frequency	≤ 10 kHz forward ≤ 6 kHz backward
Target wheel air gap AG	0.4 to 1.0 mm
Temperature range	-40 to 150°C
Output circuit	Open collector for 1 kOhm
External magnetic fields	≤ 100 mT
Max. vibration	1,200 m/s $^2$ at 10 Hz to 2 kHz

# **Technical Specifications**

# **Mechanical Data**

Weight w/o wire	12 g
Mounting	Screw 1 x M5
Bore diameter	12 + 0.2 mm
Installation depth L2	30 mm
Tightening torque	6 Nm

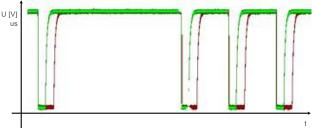
#### **Electrical Data**

Power supply	5 to 16 V (24 V for max. 5
	min.)

Current IS	<20 mA
Power-on time	1 ms

#### Characteristic

Signal output width forward	37 to 53 μs (45)
Signal output width backward	75 to 105 μs (90)
Accuracy (tolerance)	±1.5° (for forward direction)
Signal output	$0.52\mathrm{V}$ to $<\mathrm{U}_\mathrm{S}$



Signal output width (forward: green, backward: red)

## **Environment**

Target wheel diameter D	162.34 mm
Thickness t	12.5 mm
Width of teeth b1	3.8 mm
Width of gap b2	4.7 mm
Width of sync. gap b3	20.79 mm
Depth of teeth h	3.4 mm
Number of teeth	60-2

## **Alternative Target Wheel**

Target wheel diameter	118 to 370 mm
Width of teeth b1	2.2 to 3.8 mm
Width of gap b2	≥4 mm
Depth of teeth h	≥4 mm

Target wheel width	≥5 mm
Relative magnetic permeability	μ (r) ≥1000

#### **Connectors and Wires**

Connector	ASL606-05PC-HE		
Mating connector ASL006-05SC-HE	F02U.000.228-01		
Pin 1	$U_{S}$		
Pin 2	Gnd		
Pin 3	Sig		
Pin 4	Nc		
Pin 5	Nc		
Various motorsport and automotive connectors available on request.			
Sleeve	DR-25		
Wire size	AWG 24		
Wire length L	15 to 100 cm		
Please specify the required wire length with your order.			

## **Installation Notes**

The HA-Di is no true-power-on sensor. It needs the falling edge of trigger wheel teeth for correct working. After a time of 0.68 s without rotation of the detected wheel it needs again the falling edge of two teeth.

Please specify the angle between the mounting and the target wheel.

Please avoid abrupt temperature changes.

For mounting please use only the integrated plug.

If a wheel with different dimensions is used (see Environment), the technical function has to be tested individually.

Please ensure that the environmental conditions do not exceed the sensor specifications.

Please find further application hints in the offer drawing at our homepage.

#### **Safety Note**

The sensor is not intended to be used for safety related applications without appropriate measures for signal validation in the application system.

## **Legal Restrictions**

Due to embargo restrictions, sale of this product in Russia, Belarus, Iran, Syria, and North Korea is prohibited.

# **Ordering Information**

Speed Sensor Hall-Effect HA-Di 0

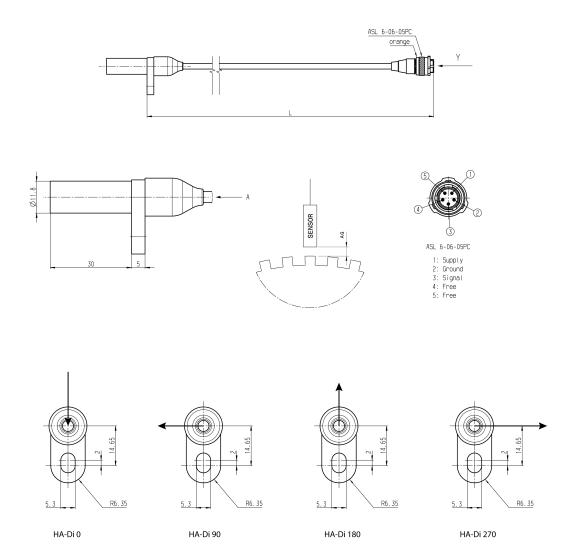
Order number **F02U.V01.802-01** 

**Speed Sensor Hall-Effect HA-Di 90** Order number **F02U.V01.803-01** 

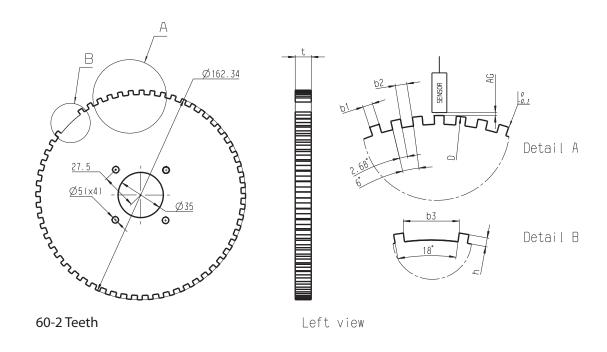
Speed Sensor Hall-Effect HA-Di 180 Order number F02U.V01.804-01

Speed Sensor Hall-Effect HA-Di 270 Order number F02U.V01.805-01

# Dimensions



Direction of rotation of the target wheel, View A



#### Represented by:

Europe:
Bosch Engineering GmbH
Motorsport
Robert-Bosch-Allee 1
74232 Abstatt
Germany
Tel.: 449 7062 911 9101
Fax: +49 7062 911 79104
motorsport@bosch.com
www.bosch-motorsport.de

North America:
Bosch Engineering North America
Motorsport
38000 Hills Tech Drive
Farmington Hills, MI 48331-3417
United States of America
Tel.: +1 248 876 2977
Fax: +1 248 876 7373
mptorsport/phosch com motorsport@bosch.com www.bosch-motorsport.com

Asia-Pacific:
Bosch Engineering Japan K.K.
Motorsport
18F Queen's Tower C, 2-3-5 Minato
Mirai Nishi-ku, Yokohama-shi
Kanagawa 220-6218
Japan
Tel.: +81 45 650 5610
Fax: +81 45 650 5611
www.bosch-motorsport.jp

Australia, New Zealand and South Africa: Robert Bosch Pty. Ltd Motorsport 1555 Centre Road Clayton, Victoria, 3168 Australia Tel.: +61 (3) 9541 3901 motor.sport@au.bosch.com